



B-406(T)

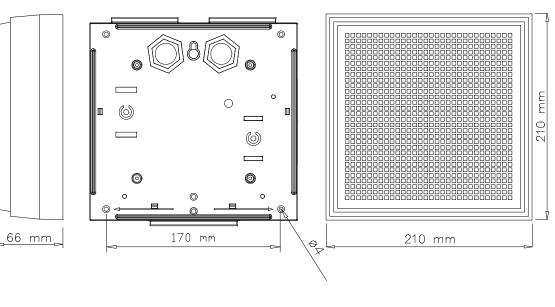
GERMANY DNH GmbH

Phone... + 49 040 6569 30-0 Fax..... + 49 040 6569 30-30 E-mail.....dnh@dnh.de

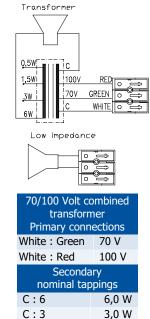
DNH Speakers Inc

CIRCUIT DIAGRAM

Phone.....+ 1 484 494 5790 Fax.....+ 1 484 494 5793 E-mail..dnh@dnhspeakers.com

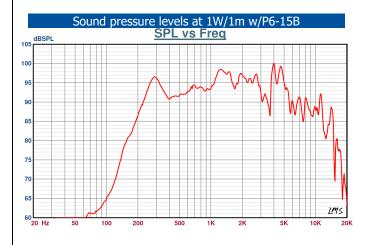


DNH WW Ltd



C: 1,5 C: 0,5 1,5 W

0,5 W



Specifications	
Material / Color	ABS / RAL9002
Mounting	Screws and keyhole
Termination	Spring clamps
Weight w/transformer	1,1 kg
IP-raiting	20
Rated power	6 W
SPL 1W/1m	94 dB
SPL rated power	100 dB
Effective freq. range	160 – 16000 Hz
Dispersion (-6dB) 1kHz / 4kHz	140° / 48°
Options	Impedances, colors, labels

Installation, Operation and Maintenance Procedures

- Remove backplate by bending back two sides of cabinet.
- Screw the backplate to wall or ceiling.
- Lead cable through a cable entry, connect to terminal (70V or 100V) and select required tapping on the transformer.
- Clip on the cabinet into the backplate.
- For optimum performance, always use the correct voltage / power and operate within the frequency limits as
- Do not open loudspeaker when energized.
- This loudspeaker is supplied with two years warranty against defective workmanship.