

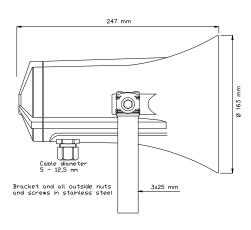


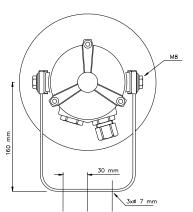
## **HS-15(T)**

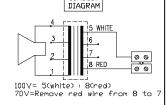
## GERMANY DNH GmbH

## DNH Speakers Inc

Phone......+ 1 484 494 5790 Fax....+ 1 484 494 5793 E-mail..dnh@dnhspeakers.com







Secondary				
nominal tappings				
1:4	15 W			
1:3	8,0 W			
2:4	5,0 W			
1:2	4,5 W			
3:4	2,5 W			
2:3	1,0 W			
Low impedance				



dBSPL	SPL vs Fr	req		
.10				
.00		$\sim$	M	
90	<del>                                     </del>			
80	<del>                                     </del>			
70				Ly
60	<del>                                     </del>			
50	/			ZP.

	*		
Specifications			
Material / Color	Aluminum alloy / RAL 7035		
Mounting	Bracket		
Termination	Screw terminal		
Weight w/transformer	2,7 kg		
IP-rating	67		
Max. / min. amb. temp	110°C / -50°C		
Rated power	15 W		
SPL 1W/1m	107 dB		
SPL rated power	118 dB		
Effective freq. range	350 – 7500 Hz		
Dispersion (-6dB) 1kHz / 4kHz	150° / 40°		
Options	Impedances, colors, labels		

## **Installation, Operation and Maintenance Procedures**

- Fasten the bracket to wall with three screws and ensure to use all washers in the same position that the loudspeaker is delivered with. (To isolate the main body from the bracket)
- Open the lid back three screws. Lead cable through cable gland and connect to terminal.
- Screw lid back into place, three screws with a torque of 2 Nm to assure the IP rating.
- To change the position of the loudspeaker, please adjust the bracket (by loosening / tightening the screws) as required.
- For optimum performance, always use the correct voltage / power and operate within the frequency limits as stated.
- The aluminum surface of the loudspeaker should be regularly treated with paint at the same interval as with other similar outdoor equipment.
- Do <u>not</u> open loudspeaker when energized.
- This loudspeaker is supplied with two years warranty against defective workmanship.